

Brush Cutter

Model: TBC-422C

All Units Before Ser. # P106320

DPL-BC422-HST 02-20-96

TBC-422C OPTIONS AND ACCESSORIES

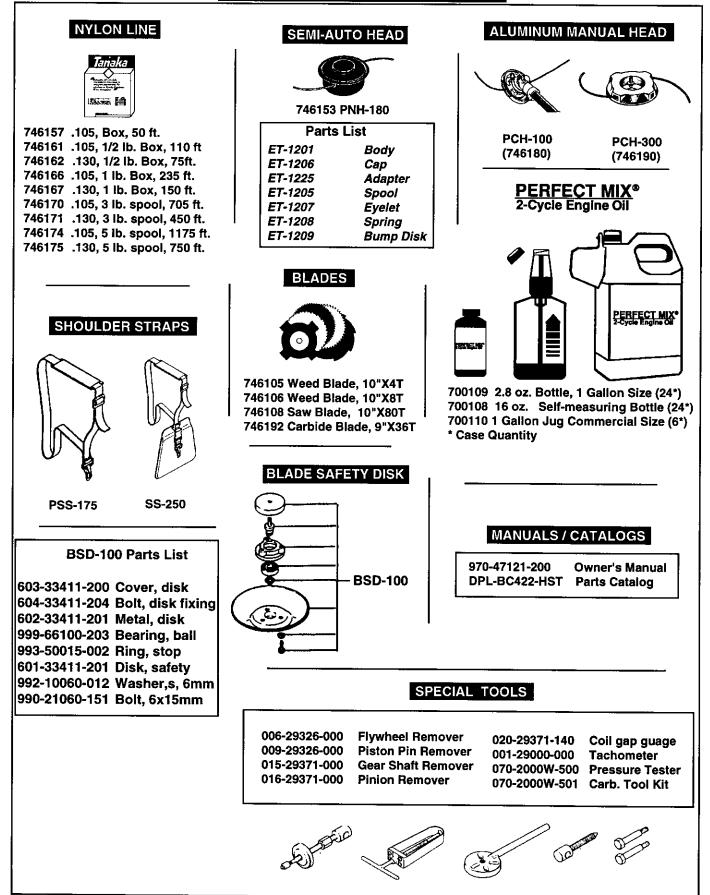
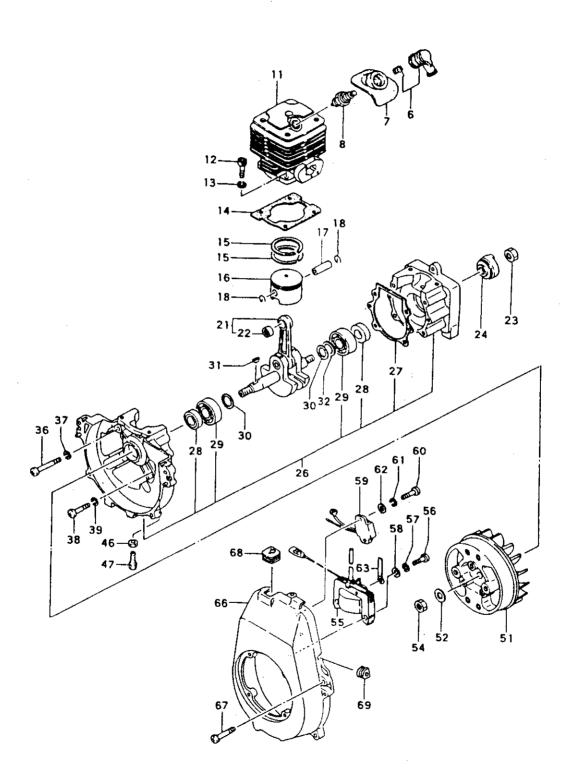


FIG.1 ENGINE



TBC-422C PARTS LISTING

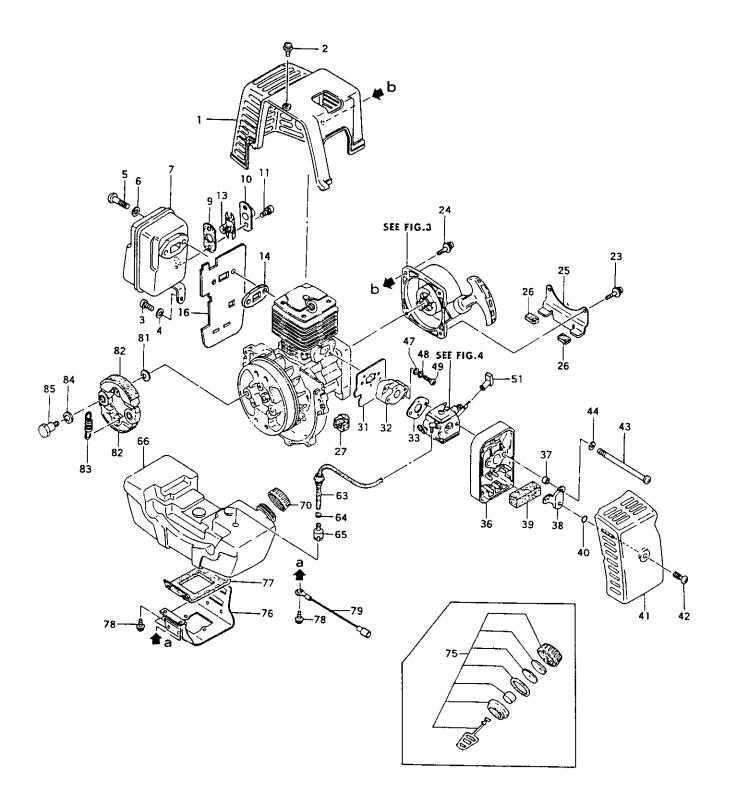
REF.	PART NO.	PART DESCRIPTION		_	_	-	· · · · · · · · · · · · · · · · · · ·
6 6	157-11666-900	CAP,SPARK PLUG ASS'Y		С		SERIAL NO	REMARKS
7			1		C		
8	255-04200-200	COVER,SPARK PLUG,RUBBER					
					B		
11	002-04230-20]				
12	990-51050-183	BOLT,HEX,5X18	4		D		
13	992-10050-062	WASHER,S,5	4		D		
14	017-04230-20						
14	041-04050-200	GASKET,CYLINDER			C		
16	031-04200-201	RING, PISTON	2		A		
17	1	PISTON					
	037-01000-20	PIN, PISTON			D		
18	039-05004-200	CIRCLIP, PISTON PIN	2		В		
21	046-04200-80	CRANKSHAFT	ן י		D		
22	000 62101 004]]				
	999-62101-004				B		
	991-11100-013				C		
24	798-05015-200	PULLEY,STARTER	11		C		
26	072-04200-900	CRANKCASE,ASS'Y	11		D		Includes bearings, seals & gasket
27	090-04200-210	GASKET,CRANKCASE			D		
28	999-66152-511	SEAL,OIL,#VE15X25X7	2		A		
	000 01000 000						
29	999-61620-200	BEARING, BALL, #6202	2		В		
30	070-02401-201	WASHER, CRANKSHAFT 15X22	2		D		
31	068-02000-200	KEY,WOODRUFF,3X13X5	1		D		
32	071-02007-200	SHIM,15.2X20X.05			D		Shims are "as needed" to obtain
32	071-02007-210	SHIM, 15.2X20X.10	V		D		correct c/s side clearance.
32	071-02007-220	SHIM,15.2X20X.15	V		D		
- 00	071 11000 000						
	071-11600-230		V		D		
		SHIM,16X21X.30	V	·	D		
	990-11060-451	SCREW,6X45	2		D		
37	992-10060-012	WASHER,S,6	2		A		
38	990-11060-301	SCREW,6X30	2		D		
39	992-10060-012	WASHER,S,6	2		A		
10	001 01000 010]]		_		
		NUT,6]		B		
	894-01401-201	RECEIVER,OUTER	[]]		B		
51 50	155-20520-80		[]]		D		
52 54	992-00100-011	WASHER,10					
	991-11100-011	NUT,10	[][C		
55	167-20505-80	COIL, IGNITION	ין		C		
56	990-11050-141	SCREW,5X14	3		D		
57	992-10050-012	WASHER,S,5	3		A		
<i>.</i> ,	00E-10000-012						
_	·						·····

FIGURE 1 cont.

TBC-422C PARTS LISTING

REF.	PART NO.	PART DESCRIPTION	Q	С	s	SERIAL NO	REMARKS
58	992-00050-011	WASHER,SMALL,5	3		С		
59	159-20505-800	IGNITOR	1		С		
60	990-11050-141	SCREW,5X14	2		D		
61	992-01050-011	WASHER,5	2		A		
62	992-01050-011	WASHER,5	2		Α		
63	198-05015-800	CLAMP,CORD	1		D		
66	112-04202-201	CASE,FAN	1		D	~M023850	
66	112-04230-20	CASE,FAN	1		D	M023851~	
67	994-14060-202	SCREW,6X20S	4		D		
68	203-0604A-202	GROMMET	1		С		
69	203-06000-200	GROMMET, PRIMARY CORD	1		C		

FIG.2 ENGINE COMPONENTS



TBC-422C PARTS LISTING

REF.	PART NO.	PART DESCRIPTION		_		SERIAL NO	
	1	PROTECTOR, MUFFLER				SERIAL NO.	REMARKS
2					D		
1					C		
3	990-11050-121	SCREW,5X12			A		
	992-01050-011	WASHER,5	1		A		
5	990-53060-653	SCREW,HEX,6X65	2		D		
6	992-01060-011	WASHER,6	2		A		
_	700 0 1000 00						
7	706-04230-80	MUFFLER	1		D		
9	751-04200-201	GASKET, MUFFLER	1		С		
1	721-0097A-801		1		D		
	994-34040-081	SCREW,4X8/S	2		C		
		ARRESTER, SPARK	1		C		
14	737-04230-200	GASKET,MUFFLER	1		D		
	133-04230-20	SHIELD, HEAT	1		C		
		SCREW,5X18/PS	2		С		
24	994-15050-252	SCREW,PS,5X25	2		С		
25		BRACKET,TANK	1		D		
	655-06100-200		2		Α		
27	655-04200-200	CUSHION, FUEL TANK	2		С		
	100 01000 000				_		
		GASKET,INTAKE	1		D		
f 1	404-04230-80	INSULATOR, CARBURETOR	1		С		
	402-11650-200	GASKET, CARBURETOR	1		A		
		BODY,CLEANER	1		С		
	659-00801-200	COLLAR, TANK HOLDING METAL	2		С		
38	476-04050-200	BOARD,CHECK,BLOW OVER	1		С		
39	446 04001 000						
		ELEMENT, CLEANER			В		
	999-67003-003				C		
	424-04200-210		<u>ן</u>		C		
	990-11050-601	SCREW,5X60	2		C		
	992-10050-012	WASHER,S,5	2		A		
47	992-00050-011	WASHER,SMALL,5	2		С		
48	002-10050 010						
	992-10050-012 990-11050-241	WASHER,S,5 SCREW,5X24	2		A		
	495-04200-200	•	2		D		
	223-01251-901	LEVER,CHOKE PIPE,FUEL,3X5X230			A		
	680-00731-201	CLIP			C B		
	675-01630-900				I		
3	070-01030-900	FILTER,FUEL	1		A		
66	591-04230-200	TANK FUEL	4		D		
	595-0650A-90	CAP,TANK	1		A	~N091053	
``			'		γ	-1001000	

FIGURE 2 cont.

TBC-422C PARTS LISTING

REF.	PART NO.	PART DESCRIPTION	Q	С	s	SERIAL NO	REMARKS
75	595-0423Q-90	CAP,TANK	1		Α	N091054~	
76	603-04201-200	BAND,HOLDING,TANK	1		C		
77	652-04201-200	CUSHION	1		C		
78	994-15050-162	SCREW,5X16/PS	2		c		
79	274-0137G-800	CORD,EARTH 150	1		D		
81	359-10112-203	WASHER, CLUTCH B	2		Α		
82	290-04200-80	SHOE,CLUTCH	2		в		
83	342-04200-200	SPRING,CLUTCH	1		в		
84	358-10112-201	WASHER,CLUTCH	2		Α		
85	357-04201-200	BOLT,CLUTCH STEP	2		в		

FIG.3 RECOIL STARTER

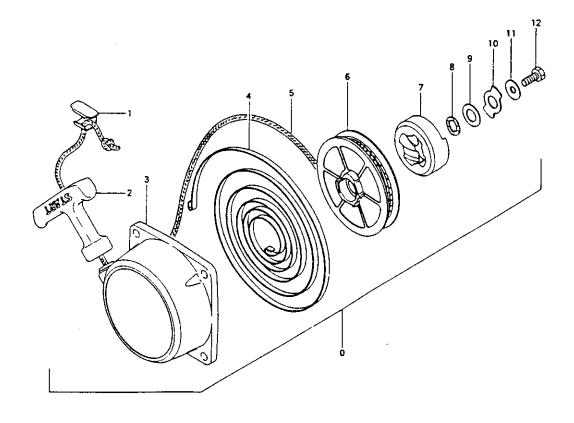
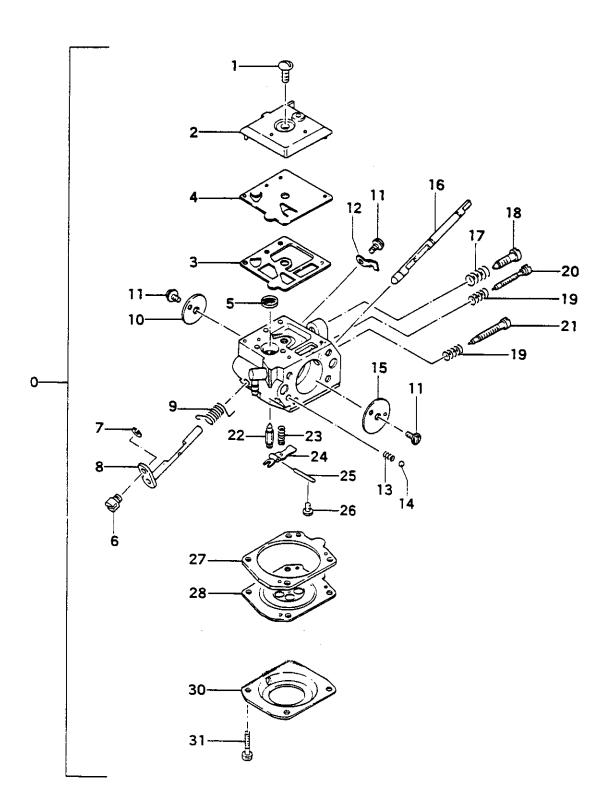


FIGURE 3

TBC-422C PARTS LISTING

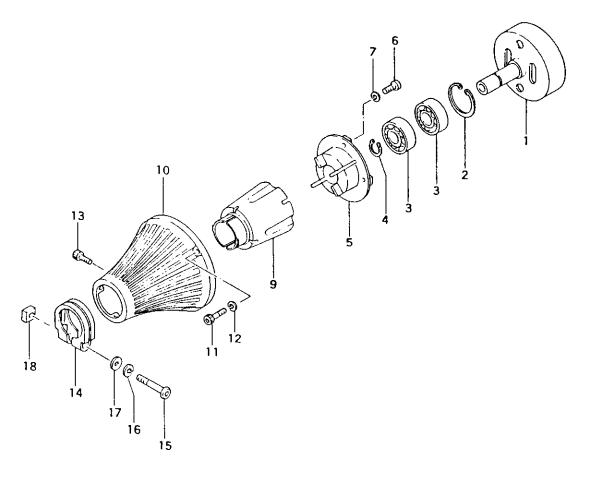
REF.	PART NO.	PART DESCRIPTION	Q	С	S	SERIAL NO.	REMARKS
0	762-05015-91	STARTER, RECOIL ASS'Y	1		В		
1	815-06000-200	METAL, STARTER HANDLE	1		D		
2	785-05004-200	HANDLE,STARTER	1		С		
3	772-05015-800	BODY, RECOIL STARTER	1		С		
4	779-06000-200	SPRING, RECOIL	1		в		
5	783-05004-200	ROPE,STARTER,3.8X1070	1		D		
6	769-05015-200	REEL, STARTER ROPE	1		С		
7	788-05015-200	PAWL,STARTER	1		в		
8	801-05015-200	WASHER, STARTER PULLEY	1		в		
9	992-01080-011	WASHER,8	1		A		
10	837-05015-200	PLATE, FRICTION	1		С		
11	822-05015-200	SHIM, STARTER PULLEY	1		в		
12	839-05015-200	BOLT,SET	1		c		

FIG.4 CARBURETOR



TBC-422C PARTS LISTING

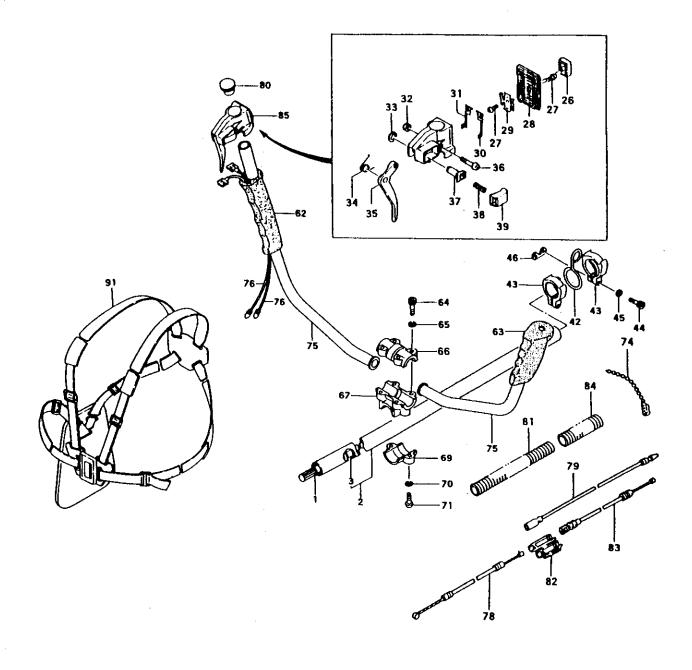
REF.	PART NO.	PART DESCRIPTION	r		·····	SERIAL NO	REMARKS
0	455-25059-90	CARBURETOR, ASS'Y	1	<u> </u>	D		
1	514-25001-200	SCREW,SET	1		D		
2	575-25012-200	BODY,PUMP	1		D		
3	~~~	(1)(2)DIAPHRAGM,PUMP	1		c		(1) Carb. Repair Kit
4	~~~	(1)(2)GASKET,PUMP	1		C		650-25032-910
5	~~~	(1)SCREEN,INLET	1		С		
		1					(2) Carb. Gasket/Dia. Kit
6	539-25101-200	SWIVEL	1		D		652-25032-910
7	489-25008-200	RING,STOP	1		С		
8	464-25032-800	SHAFT,THROTTLE	1		D		
9	486-25032-200	SPRING, THROTTLE	1		С		
10	488-25001-200	VALVE,THROTTLE	1		С		
11	467-25003-200	SCREW,SHUTTER	3		C		
12	559-25012-200		1		D		
13	496-25032-200	SPRING,CHOKE	1		C		
14	567-25032-200	BALL,STEEL	1		C		
15	493-25032-200	VALVE,CHOKE	1		C		
	492-25032-200	SHAFT,CHOKE	1		C		
17	463-25012-200	SPRING, IDLE ADJUST	1		D		
	462-25006-200	SCREW, IDLE ADJUST	1		D		
	623-25054-200	SPRING, ADJUST	2		D		
20	461-25032-200	SCREW,LOW ADJUST	1		D		
21	460-25032-200	SCREW,HIGH ADJUST]]		D		
22	~~~	(1)VALVE,NEEDLE	1		C		
23	477-25051-200	SPRING, VALVE	1		D		
24							
24 25	~~~				D		
	~~~ 546-25001-200		 		D D		
20	~~~	SCREW,SET,HINGE PIN (1)(2)GASKET,DIAPHRAGM			-		
28	~~~	(1)(2)DIAPHRAGM,METERING			C C		
30	476-25012-201	COVER, DIAPHRAGM, METERING			D		
31	548-25012-200	SCREW,SET	4		D		
		oonem,oer	*				
L	I	- <u></u>			Ļ	1	



#### TBC-422C PARTS LISTING

REF.	PART NO.	PART DESCRIPTION	Q	С	S	SERIAL NO.	REMARKS
1	289-04205-801	SHAFT,CLUTCH	1		С		
2	993-51035-002	RING, IN, C-35, STOP	1		С	~M178400	
3	999-61620-202	BEARING,BALL,#6202Z	2		С		
4	993-50015-002	RING,STOP,C-15 EX	1		С		
5	347-04201-20	FLANGE,CLUTCH	1		С		
6	990-11050-161	SCREW,5X16	4		в		
7	992-10050-012	WASHER,S,5	4		A		
9	599-04201-80	CUSHION	1		c		
10	331-04201-200	CASE,CLUTCH	1		D		
11	990-51050-123	BOLT,HEX,5X12	4		c		
12	992-10050-062	WASHER,S,5	4		D		
13	990-51050-103	BOLT,HEX.HOLE,5X10	1	ļ	c		
14	282-04201-200	HOLDER,PIPE	1		D		
15	990-53060-453	BOLT,HEX,6X45	1		c		
16	992-10060-062	WASHER,S,6	1		A		
17	992-01060-061	WASHER,6	1		D		
18	991-91060-061	NUT,SQUARE,6	1		c		

## FIG.6 HANDLE



#### TBC-422C PARTS LISTING

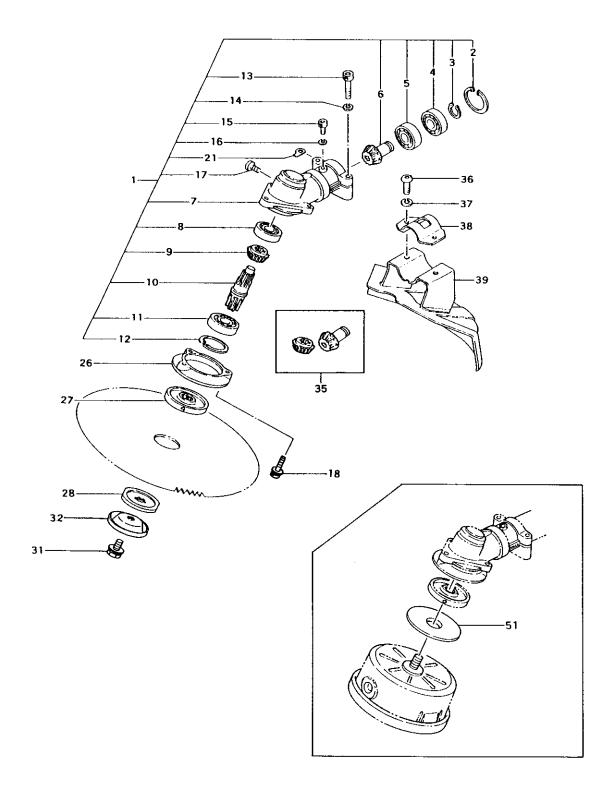
DEF			<b>.</b>				
REF.	PART NO.	PART DESCRIPTION		C	_	SERIAL NO.	REMARKS
1	343-37121-20		1		D		
2	341-37101-80	PIPE, DRIVE SHAFT	1				
3	347-37100-90	BUSHING ASS'Y	5		D		
26	162-37101-200	SWITCH,STOP	1		C		
27	993-42030-081	SCREW, TAPPING, 3X8	3		D		
28	259-37101-200	BASE,STOP SWITCH	1		C		
		SPRING, STOP SWITCH	1		D		
30		TERMINAL, EARTH B	1		C		
31	1	TERMINAL, EARTH A	1		D		
	991-86050-000	NUT,LOCK,5	1		D		
	993-55060-001	RING,STOP,6	1		D		
34	832-37101-200	SPRING,RETURN	1		C		
	880-37101-200		1		В		
		SCREW,S.,5X25	1		С		
	853-37101-200	SHAFT,LOCK BUTTON	1		D		
38	958-37101-200	SPRING,LOCK,BUTTON	1		D		
39	956-37101-200	BUTTON,LOCK	1		D		
42	335-37121-20	BRACKET,STRAP	1		D		
43	334-37121-200	COLLAR, LIFTING METAL	2		D		
44	990-51050-303	BOLT,HEX,5X30	2		D		
45	992-01050-061	WASHER,5	2		D		
46	315-37304-200	NUT,SPECIAL	1		D		
62	503-37113-200	GRIP,HANDLE R	1		D		
63	165-33130-200	GRIP, HANDLE A	1		C		
1					1		
64	990-61050-223	BOLT,HEX,5X22/S	4		D		
66	506-37121-20	BRACKET, HANDLE, B	1		c		
67	507-37121-20	BRACKET, HANDLE, B	1		c		
69	508-33411-20	BRACKET, HANDLE, C	1		D		
70	992-10060-062	WASHER,S,6	2		A		
71	990-53060-253	BOLT,HEX,6X25	2		c		
						1	
74	460-33111-900	CLAMP	3		в		
75	500-33691-200	HANDLE	2				
76	178-37108-800	CORD,STOP	2				
78	885-37121-80	WIRE, THROTTLE	1		C		
79	178-04230-800	CORD,STOP,410	1		D		
80	499-37100-200	GROMMET, PIPE	1		c		
1							
81	164-10067-000	TUBE, PROTECTION, 670	1		D		
82	888-04030-200	CASE,CONNECTOR	1		A		
·	•						

FIGURE 6 cont.

#### TBC-422C PARTS LISTING

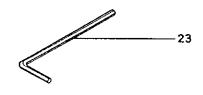
REF.	PART NO.	PART DESCRIPTION	Q	С	S	SERIAL NO.	REMARKS
83	885-04230-800	WIRE, THROTTLE	1		С		
84	164-10008-010	TUBE, PROTECTION, 80	1		D		
85	870-37101-900	LEVER, THROTTLE ASS'Y	1		В		
91	SS-400	STRAP, SHOULDER	1		В		
92	748-37113-800	HOOK, SHOULDER STRAP	1		в		Hip pad hook assembly (not shown)

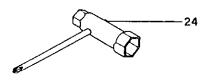
## FIG.7 GEAR CASE

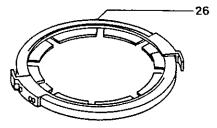


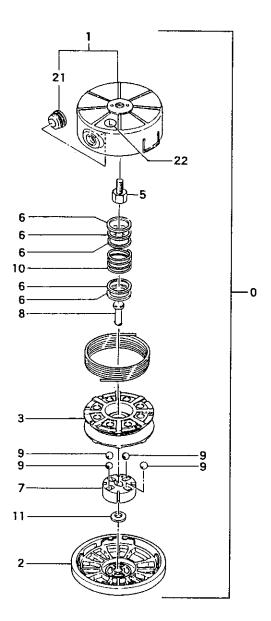
#### TBC-422C PARTS LISTING

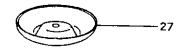
REF.	PART NO.	PART DESCRIPTION	Q	С	s	SERIAL NO.	REMARKS
1	300-33392-900	CASE,GEAR ASS'Y	1		D	~P005785	
1	300-33392-92	CASE,GEAR,ASS'Y	1		D	P005786~	
2	993-51028-002	RING,STOP,IN,C-28	1		C		
3	993-50012-002	RING,STOP,C-12 EX	1		A		
4	999-61600-102	BEARING,BALL,#6001Z	1		в		
5	999-61600-100	BEARING,BALL,#6001	1		В		
6	302-37101-200	PINION	1		С		
7	300-33392-200	CASE,GEAR	1		С	~P005785	
7	300-33392-21	CASE,GEAR	1		С	P005786~	
8	999-61600-000	BEARING,BALL,#6000	1		C		
9	301-37100-200	GEAR	1		С		
10	304-37100-20	SHAFT,GEAR	1		D	~P106120	
10	304-37100-21	SHAFT,GEAR	1		С	P106121~	
11	999-61620-303	BEARING,BALL,#6203D	1		С		
12	993-51040-002	RING,STOP,C40	1		С		
13	990-51050-253	BOLT,HEX,5X25	1		в		
14	992-10050-062	WASHER,S,5	2		D		
15	990-51050-123	BOLT,HEX,5X12	1		C		
16	992-10050-062	WASHER,S,5	1		D		
17	990-15080-100	SCREW,8X10	1		D		
18	994-16050-162	SCREW,5X16/WS	3		D		
21	324-37110-200	WASHER,GEAR CASE	2		D		
	307-37100-800	COVER, PROTECTION	1		C	~P005785	
26	307-37100-81	COVER, PROTECTION	1		C	P005786~	
	310-37100-20	HOLDER,CUTTER	1			~P005785	
27	310-37100-21	HOLDER,CUTTER	1		С	P005786~	
		CAP,CUTTER HOLDER	1			~M137840	
	311-33386-20	CAP,CUTTER HOLDER	1		С	M137841~	
31	312-33386-20	BOLT, FIXING, L.H.	1		С		
32	316-33410-200	PROTECTOR,BOLT	1		Α		
35	301-37100-00	SET,GEAR/PINION	1		D		
	990-53060-153	BOLT,HEX,6X15	2		В		
	992-10060-062		2		Α		
	442-37100-200	BRACKET, SAFETY GUARD	1		С		
	441-37100-80	GUARD,SAFETY	1		С		
51	320-33670-200	SPACER	1		D		
		l					



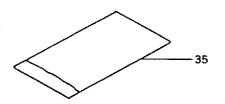


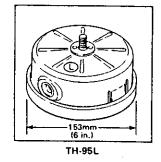













#### TBC-422C PARTS LISTING

REF.	PART NO.	PART DESCRIPTION	Q	С	S	SERIAL NO.	REMARKS
0	783-33670-93	IR487/AUTO HEAD (L)	1		В		
1	786-33670-92	BODY,CUTTING	1		C		
2	789-33670-23	CAP,BODY	1		В		
3	787-33670-210	REEL,(L)	1		С		
5	314-33670-20	BOLT,8X1.25 LH GOLD	1		A		
6	792-33004-200	WASHER,REEL	1		A		
7	790-33004-200	SLIDER,REEL	1		A		
8	791-33004-200	HOOK,REEL SLIDER	1		A		
9	673-35600-20	BALL,STEEL	4		В		
10	793-33910-20	SPRING,REEL	1		Α		
11	358-02103-200	WASHER,CLUTCH A	1		Α		
21	788-33670-21	EYELET	1		С		
23	813-20000-200	WRENCH, HEX, 4	1		D		
24	829-20000-80	SPANNER,COMBI,13X19	1		С		
24	826-20000-80	SPANNER,COMBI,17X19	1		С	N218334~	
26	BP-100	PROTECTOR,BLADE,9/10"	1		E		
27	308-33410-200	COVER, PROTECTION, B	1		D		
29	752-37100-200	BAR,LOCKING	1		D		
35	948-39907-200	BAG,TOOL	1		D		









#### TBC-422C PARTS LISTING

REF.	PART NO.	PART DESCRIPTION	Q	С	S	SERIAL NO.	REMARKS
1	906-04230-20	DECAL,TBC-422C	1		D		
4	923-33700-20	DECAL,LEVEL	1		D		
5	919-37719-20	DECAL	1		D		